

LIFETIME 60day challenge

TABLE OF

CONTENTS

3	How to Use the Meal Plan
5	Nutrition Non-Negotiables
6	Tips to 60day the Right Way
8	Your Healthy Plate
9	How to Build a Super Smoothie
10	How to Build a Sheet Pan Meal
11	Recommended Snacks
12	The Key to Meal Prep
13	Calorie Add-Ons
14	Week 1
25	Week 2
35	Week 3
47	Week 4



HOW TO USE THE

MEAL PLAN

We know metabolisms are all different, so we've built this meal plan with that in mind, hoping to provide enough structure that it makes your nutrition easier, but enough flexibility that it works for each individual.

Here's how it works. We've set up three primary meals per day, but you get to choose all of your snacks (and desserts). If you like to eat more often throughout the day, include smaller, less filling snacks more often. If you feel content with bigger meals, stick to the meal plan and only have 1-2 snacks per day. Do what works best for you, and what's easiest for you to stick to your program.

Remember — if it's too complicated or restrictive, you won't be able to keep it up. The goal here is to find a lifestyle that feels second nature to you.

Last thing. If there is a recipe in the meal plan you don't like, you are welcome to swap it out with another. Any recipe under the "Batch Cooking" or "Entrées" section of the site is approved. If you find a recipe online you want to use but aren't sure if it's approved, just reach out to 60day@lt.life.

You can find all 60day recipes at lifetime60day.com/recipes

THE BASE

Each day is programmed to have about 70 percent of your daily total calories needs (from breakfast, lunch and dinner). We've got recommendations below on your total calorie needs, but this is where that flexibility comes in if you already know your metabolism and your body — if you need more calories than what we recommend, choose your snacks accordingly (or double up on your servings). We also include a page on calorie add-ons — quick ingredients you can add to any meal to bump it up when needed (page 13).

WOMEN

We recommend shooting for about 1,800 calories per day, with the following macronutrient breakdown:

Protein: 30% or 135gCarbs: 35% or 170gFat: 35% or 70g

MEN

We recommend shooting for about 2,500 calories per day, with the following macronutrient breakdown:

Protein: 30% or 185gCarbs: 35% or 220gFat: 35% or 95g



HOW TO USE THE

MEAL PLAN

COOKING FOR ONE

If you are cooking for one, halve each of the recipes in the meal plan. Most include four servings — halving the recipes (and ingredients) will give you two servings.

COOKING FOR TWO

Follow the meal plan and recipes as written. Males should include an extra 100 to 200 calories per meal and snack.

COOKING FOR FOUR

If you are cooking for four, double each of the recipes in the meal plan. Most include four servings — doubling the recipes (and ingredients) will give you eight servings.

SNACK SHAKES

Because protein is so critical to seeing success, we highly recommend incorporating an afternoon protein "snack" shake daily, using our Life Time Vegan Protein Powder or the Life Time Collagen Protein Powder. This will make it easy and convenient for you to hit those protein goals, and provide ensure you are getting in all of your daily essential amino acids.

WHAT TO DO WEEKS 5-8


To keep it as simple as possible for you, and provide a solid base of meal prep experience, you'll be repeating the meal plans for weeks 1 to 4 in the back half of the program as well. Feel free to incorporate new recipes as needed, or if simplicity is your game, just follow the meal plan as is.



NUTRITION

NON-NEGOTIABLES

Focus on getting ample protein at every meal.
Fill half of your plate with non-starchy vegetables at every meal.
If you're not used to preparing food, use more prepackaged foods for convenience.
Eat only when you are truly hungry, not based solely on the clock.
Supplement the food you eat with a high-quality multivitamin and fish oil daily.
Plan to eat at least 5 cups of colorful vegetables each day.
Drink at least 64 oz. of water each day.
Choose high-quality protein whenever possible.
Add natural, unprocessed fats to flavor your meals.
Document your success with these strategies.





TIPS TO 60DAY

THE RIGHT WAY

The 60day meal plan isn't just about losing weight. It's a lifestyle program that includes eating the right foods and in the right quantities to achieve your healthy way of life. Follow these guidelines to ensure your best results.

- ✓ WASH YOUR PRODUCE
 - Helps remove pesticides and bacteria.
- ✓ CONSUME AT LEAST 6 TO 8 SERVINGS OF VEGETABLES DAILY One serving is 1 cup raw or ½ cup cooked.
- ✓ CONSUME 2 SERVINGS OF FRESH FRUIT PER DAY

Organic berries and cherries are high in antioxidants and low in natural sugars. One serving is ½ cup fruit (1 cup berries), 1 small piece of fruit or ½ banana.

✓ CONSUME HIGH-QUALITY PROTEIN WITH EACH MEAL

This helps to stabilize blood sugars, energy level and cravings as well as provides amino acids needed for to build muscle. Try to include both animal and plant-based protein. Aim for 1 gram of protein per pound of goal weight.

✓ CONSUME OMEGA-3 FATTY ACID SOURCES SEVERAL TIMES DAILY

These essential fats are critical for building healthy cell membranes and reducing inflammation. Get them from wild-caught, fatty fish (salmon) and take a daily fish oil supplement, as plant-based sources are not converted well by humans.

✓ INCREASE YOUR DAILY INTAKE OF WATER

Water is the most important nutrient for your body. It cleanses your organs and helps flush toxins and waste from your cells. Optimal intake is half your goal body weight in ounces.



ORGANIC VS.

CONVENTIONAL

If you're on a budget and wondering what items you should buy organic and what items you can get that are conventional, here's a list of foods to buy organic when possible — since these foods are grown with the most pesticides. Those not as important to buy organic are grown using the least amount of pesticides.

FOODS TO BUY ORGANIC

- Apples
- Celery
- Cherry Tomatoes
- Cucumbers
- Grapes
- Hot Pepper
- Kale
- Collard Greens
- Nectarines
- Peaches
- Potatoes
- Snap peas
- Spinach
- Strawberries
- Sweet Bell Peppers

FOODS TO BUY CONVENTIONAL

- Asparagus
- Avocados
- Cabbage
- Cantaloupe
- Cauliflower
- Eggplant
- Kiwi
- Mangos
- Onions
- Papayas
- Pineapples
- Sweat Peas (frozen)
- Sweet Potatoes

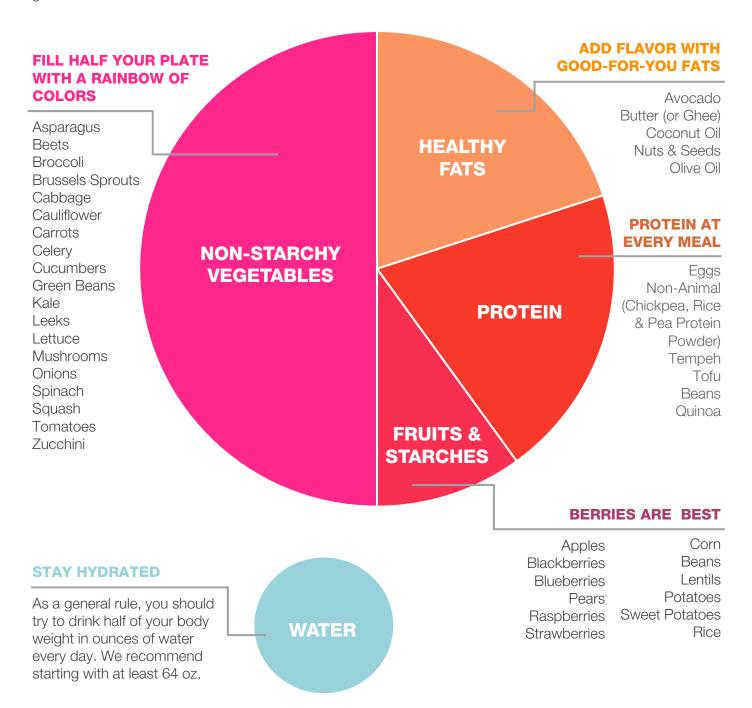


YOUR

HEALTHY PLATE

At Life Time we believe you (and everyone) can dramatically change your health, energy levels and physical conditioning simply by adopting a better nutrition plan. By learning and practicing the healthy way of eating, you can maintain good health and manage your weight throughout your lifetime.

Here's what a healthy plate could look like for you, with minor adjustments made based on your individual goals.





HOW TO BUILD A

SUPER SMOOTHIE

MEAL REPLACEMENT SHAKE

Protein shakes are an easy, delicious way to get all your nutrients in the morning. To make sure you have a well-balanced shake, always include the ingredients below:

1.	Liquid	_ water, nut milk
2.	Protein	_ protein powder
3.	Veggies	_ spinach, kale, riced cauliflower, Life Greens
4.	Fruit	_ berries, banana, lime, pineapple, mango
5.	Healthy Fat	_ almond butter, avocado, chia seeds, flaxseeds
6.	Bonus	vanilla extract, mint extract, oats, coconut, cinnamon

For more shake recipes, visit <u>lifetime60day.com/recipes</u>

SNACK SHAKE

Another way to add in protein during the day is with a "snack shake". These are normally a little lighter, and therefore have fewer ingredients.

Liquid ______ water, nut milk
 Protein _____ Protein powder
 Bonus _____ vanilla extract, mint extract, oats, coconut, cinnamon





HOW TO BUILD A

SHEET PAN MEAL

Follow these steps for an easy, low-effort option for lunch or dinner any day of the week.

1. START WITH THE RIGHT SET UP

Choose a sheet pan that's around 18" x 26" and has a 1" tall rim around the edge. Line the bottom with either parchment paper or aluminum foil, and spray or rub with olive oil or coconut oil.

2. CHOOSE YOUR PROTEIN

Choose approximately 4 servings of your protein.

Meat	Temperature	Time
Tempeh	400° F	20 to 30 minutes
Tofu	400° F	25 to 30 minutes
Chickpeas	400° F	20 to 30 minutes

3. CHOOSE YOUR VEGETABLES

Ideally, choose 2 to 3 vegetables that cook at the same rate (add vegetables to the oven in intervals). You should include about 8 cups of vegetables total.

Vegetable	Temperature	Time
Pumpkins, Rutabagas, Spaghetti Squash (halved), Artichokes (whole), Acorn Squash (halved)	400° F	45 to 60 minutes
Beets, Cabbage (wedges), Carrots, Kohlrabi, Parsnips, Potatoes, Sweet Potatoes, Turnips, Butternut Squash	400° F	30 to 45 minutes
Artichoke Hearts, Broccoli, Brussels Sprouts, Cauliflower, Mushrooms, Eggplant, Cherry Tomatoes	400° F	15 to 30 minutes
Asparagus, Green Beans, Corn, Onions (chopped), Peas, Bell Peppers, Radishes, Yellow Squash, Zucchini, Garlic	400° F	10 to 15 minutes

4. ADD FLAVOR

Flavor with healthy fats (like olive oil and butter) and top with seasonings, like salt & pepper, lemon, rosemary, oregano, etc.



RECOMMENDED

SNACKS

- ½ cup cucumber slices + 2 tbs. guacamole
- 2 hard boiled eggs
- Small apple
- Whole red pepper + 2 tbs. hummus
- ¼ cup olives (about 10)
- 10 celery strips with 2 tbs. almond butter
- 1 cup roasted veggies
- 1 scoop protein powder + 8 oz. water
- Almond Butter Blender Muffins
- Oatmeal Superfood Breakfast Bars

For more snack recipes, visit <u>lifetime60day.com/recipes</u>





THE KEY TO

MEAL PREP

Setting aside time on the weekends to batch cook multiple servings in bulk ensures you have easy, delicious gotos during the week. Batch prepping individual ingredients (like boiled eggs or roasted veggies) also allows you to easily throw together meals or grab healthy snacks.

For the recipes included in this program, set time aside a few days per week to batch cook most of your meals for the next few days all at the same time. We'll prompt you on the days we recommend doing meal prep, based on the meals you're assigned during the week.

Then, save them in individual glass containers once they're cooked so that you have easy grab-n-go lunches & dinners. Be sure to save the extras that you do not plan to eat this week in their own containers and freeze too — you'll have healthy dinners ready to defrost and reheat in no time.

In addition to the meals and recipes we'll provide, we also recommend batch prepping additional foods to have on hand — for snacks, emergency meals, or just back up if you're still hungry or need something post-workout.

These are our top individual foods we recommend batch prepping:

- 1. Rice or quinoa
- 2. Hard-boiled eggs
- 3. Roasted veggies
- 4. Chopped or sliced veggies for snacking or quickly sautéing
- 5. Overnight oats
- 6. Baked sweet potatoes

STUCK IN A PINCH?

Here are you go-to back-up plan options when you find yourself out and about, or without a pre-prepped lunch or dinner option:

- 1. Veggie lettuce wrap sandwich, no cheese or mayo, add avocado or Dijon mustard.
- 2. Burrito bowl with double protein of choice, beans OR rice, added veggies with salsa and guacamole hold the cheese and sour cream.
- 3. Bun-less veggie burger (optional add of avocado) topped with lettuce and tomato, with a side salad or a side of streamed veggies.
- 4. Grocery store salad bar with fresh veggies, hard boiled egg, sunflower seeds, and oil and vinegar.



CALORIE

ADD ONS

Depending on your goals, your satiety, or your workouts, there may be times during the 60day where you need to bump up the calories in a meal or a snack. See below for a few options you can use to supplement your meals.

50 to 100 CALORIES

- 1 bell pepper
- 1 small banana
- 1 medium apple
- 2 tbs. hummus
- 2 egg whites

100 to 200 CALORIES

- 1 tbs. olive oil
- 1 tbs. coconut oil
- 2 tbs. nut butter
- 2 eggs
- 1 cup low-sugar yogurt
- ½ cup blueberries
- ½ avocado
- ½ cup rice
- ½ cup quinoa
- 2 scoops Life Time Vegan Protein Powder
- ½ cup oats
- 1/4 cup hummus

200 to 300 CALORIES

- 1 cup rice
- 1 cup quinoa
- 2 scoops Life Time Vegan All in One Protein
- ¼ cup almonds
- 1 cup black beans

300 to 350 CALORIES

- 1 whole avocado
- ½ cup pistachios





MEAL PLAN

	BREAKFAST	LUNCH	DINNER	SNACKS/ DESSERT
MON.	Banana Protein Muffins (x3)	Greek Quinoa Salad	Cauliflower and Vegetable Soup	Snack Protein Shake + Optional (pg.11)
TUE.	Meal Replacement Protein Shake	Greek Quinoa Salad	Sheet Pan Meal	Snack Protein Shake + Optional (pg.11)
WED.	Banana Protein Muffins (x3)	Cauliflower and Vegetable Soup	Lentil Curry & Cauliflower	Snack Protein Shake + Optional (pg.11)
THU.	Meal Replacement Protein Shake	Sheet Pan Meal	Vegetarian Rainbow Chili	Snack Protein Shake + Optional (pg.11)
FRI.	Banana Protein Muffins (x3)	Lentil Curry & Cauliflower	Cauliflower and Vegetable Soup	Snack Protein Shake + Optional (pg.11)
SAT.	Breakfast Hash + 1 cup Berries	Vegetarian Rainbow Chili	Sweet Potato Black Bean Burger + 1 cup Veggies	Snack Protein Shake + Optional (pg.11)
SUN.	Out to Eat	Sweet Potato Black Bean Burger + 1 cup Veggies	Veggie Detox Bowl	Snack Protein Shake + Optional (pg.11)



GROCERY LIST

PRODUCE		PROTEIN		DAIRY		
	3 medium to large bananas 3 zucchini ½ cup cherry tomatoes 4 cups mixed greens 1 cucumber		4 servings protein of choice	1 cup unsweetened nut milk 5 eggs Additional unsweetened nut milk (for protein shakes) 1 cup coconut milk		
	8 roma tomatoes		SPICES	DRY		
	12 cups veggies 2 yellow onions 2 large heads of cauliflower 1½ red onion 3 medium sweet potatoes 1 cup red potatoes 3½ bell pepper 10 cups spinach 2 cups berries Toppings optional – raisins, strawberries, blueberries, chocolate chips, etc. 1 cup peas 3 large carrot, diced		1 tbs. vanilla extract 1 tbs. cinnamon 6 tbs. garlic powder 2 tbs. chili powder ½ cup sea salt 4 tbs. cumin ½ tsp. ground ginger 1 tbs minced garlic 2 tsp. garam masala 1 tsp. smoked paprika 2 tbs. curry powder 1 tbs. cilantro 1 tbs. paprika	1 cup quinoa, cooked 4 scoops Life Time Vanilla Grass Fed Whey 2 tbs. chia seeds 2 cups gluten-free oats ½ cup chopped pecans 2½ cups lentils, uncooked ¾ cup cooked brown rice ½ cup walnuts, chopped 2 cups cooked quinoa 3 scoops Life Time unflavored collagen peptides		
	1 tbs. lemon juice FROZEN		CANNED + JARRED	CONDIMENTS + OILS		
	Fruit (for protein shakes)		% cup black olives 1 8-oz. can tomato paste 2 14-oz. can full-fat coconut milk 3 15-oz. can black beans 2 15-oz. can kidney beans 2 tbs. red curry paste 2 15-oz. can diced tomatoes 2 cups low sodium vegetable broth	4 tbs. olive oil ½ cup hummus 2½ tbs. coconut oil ½ cup hummus		

Don't forget to include ingredients for snacks and protein shakes!



RECOMMENDED MEAL PREP DAYS

SUNDAY

- Banana Protein Muffins
- Greek Quinoa Salad

MONDAY

• Cauliflower and Vegetable Soup

TUESDAY

Sheet Pan Meal

WEDNESDAY

• Lentil + Curry Cauliflower

THURSDAY

• Vegetarian Rainbow Chili

FRIDAY

• No Preparation Needed

SATURDAY

- Breakfast Hash
- Sweet Potato Black Bean Burger

SUNDAY

Veggie Detox Bowl



RECIPES

Banana Protein Muffins

Makes 15 Servings

Calories: 105 | Protein: 8 | Fat: 3 | Carbs: 11

INGREDIENTS

- 3 medium-large bananas
- 1 zucchini, chopped
- 4 scoops Life Time Vanilla Grass Fed Whey
- 2 tbs. chia seeds
- 1 cup unsweetened vanilla almond or coconut milk
- 1 cup gluten-free oats
- ½ cup chopped pecans
- 1 tbs. vanilla extract
- 1 tbs. cinnamon
- Toppings optional raisins, strawberries, blueberries, chocolate chips, etc.

DIRECTIONS

- 1. Preheat oven to 375° F.
- 2. In a blender, combine bananas, milk, chia seeds, whey, vanilla, cinnamon and zucchini. Once blended, the mixture should be the consistency of cake batter.
- 3. Hand-mix the pecans and oats into the batter (do not blend).
- 4. Line muffin tin with muffin liners. Muffins come out very moist, so this step is important!
- 5. Pour batter into muffin tins until about 80% full. Sprinkle optional toppings over the top.
- 6. Bake for 12 to 15 minutes, until golden brown and enjoy!

Note: Store in a Ziploc bag in the refrigerator for 3 to 4 days

Greek Quinoa Salad

Makes 4 Servings

Calories: 315 | Protein: 7 | Fat: 23 | Carbs: 21

INGREDIENTS

- 1 cup quinoa, cooked
- 1/2 cup black olives
- ½ cup cherry tomatoes, halved
- 4 cups mixed greens
- ½ cup hummus
- 1 cucumber, diced
- 1/4 red onion, sliced

Dressing

- 4 tbs. olive oil
- 2 tbs. lemon juice
- Salt
- Pepper

- 1. Combine all dressing ingredients in small bowl and set aside.
- 2. In large bowl combine quinoa, black olives, cherry tomatoes, mixed greens, cucumber and red onion. Toss with dressing.
- 3. Divide between 4 bowls and top with 2 tablespoons of hummus each.
- 4. Enjoy!



RECIPES

Cauliflower and Vegetable Soup

Makes 6 Servings Calories 375 | Protein 18 | Carbs 29 | Fat 23

INGREDIENTS

- 1 tbs. coconut oil
- ½ yellow onion, diced
- ½ red bell pepper, thinly sliced
- 1 cup red potatoes, diced
- 2 tbs. red curry paste
- 1 tbs. ginger powder
- 2 tbs. curry powder
- 3 tbs. garlic powder
- 1 tsp. cumin
- 1 (14 oz.) can diced tomatoes
- 1 (14 oz.) full fat coconut milk
- 1 cup coconut milk
- 1 large head of cauliflower cut into florets
- 3 scoops unflavored Life Time Collagen Peptides
- 1 cup peas
- 1 large carrot, diced
- Salt to taste

- 1. In a medium pot, add coconut oil over medium heat until melted. Add onions and pepper and sauté until softened, about 5 minutes.
- Add ½ cup potatoes, red curry paste, ginger powder, curry powder, garlic powder, cumin, diced tomatoes 2. coconut milk, and full-fat coconut milk and simmer until potatoes are softened, about 20 minutes.
- Remove the mixture from the pot and let cool, then add to a blender and blend until smooth.
- Return to the pot and add the remaining potatoes, cauliflower, peas, diced carrot, and collagen. Simmer for another 20 minutes, until carrots and cauliflower are softened.





Greek Quinoa Salad



RECIPES

Sheet Pan Meal

Makes 4 Servings Calories 360 | Protein 15 | Carbs 48 | Fat 14

INGREDIENTS

- 4 servings protein of choice
- 8 cups veggies

DIRECTIONS

1. Follow cooking times found on page 10.



RECIPES

Lentil + Curry Cauliflower

Makes 4 Servings

Calories: 380 | Protein: 16 | Fat: 19 | Carbs: 39

INGREDIENTS

- 2 tbs. olive oil
- 1 onion, diced
- 1 tbs. minced garlic
- 2½ cups lentils, uncooked
- 8 oz. can tomato paste
- 1 16.7-oz. can full-fat coconut milk, divided
- 2½ cups water
- 2 tsp. garam masala
- 1 tsp. garlic powder
- 1 tsp. cumin
- ½ tsp. ground ginger
- 4 cups cauliflower
- Sea salt and pepper, to taste

- 1. In a medium skillet, heat olive oil over medium heat. Add in onion and garlic and sauté until fragrant. Put in slow cooker.
- 2. Add lentils, tomato paste, 1½ cups of the coconut milk, water and seasoning to slow cooker on low for 3 to 4 hours, or until tender.
- 3. When ready to serve, steam cauliflower until tender. Add to medium bowl and mash with fork until well blended. Add reserved coconut milk and sea salt to taste and serve with lentils.



RECIPES

Vegetarian Rainbow Chili

Makes 4 Servings

Calories: 390 | Protein: 22 | Fat: 4 | Carbs: 68

INGREDIENTS

- 2 15-oz. can diced tomatoes
- 1 15-oz. can kidney beans
- 1 15-oz. can black beans
- 2 cups low sodium vegetable broth
- 1 red bell pepper
- 1 yellow bell pepper
- 2 cups spinach, finely chopped
- ½ yellow onion, chopped
- 2 medium zucchinis, chopped
- 2 medium carrots, chopped
- 1 tbs. garlic powder
- 2 tbs. chili powder
- ½ tsp. cumin
- 1 tbs. cilantro
- 1 tbs. paprika
- ½ tbs. coconut oil

- 1. In a large pot, melt coconut oil. Then add the onion, peppers, and carrots and cook until vegetables are tender, about 10 minutes.
- 2. Add your seasonings (garlic, chili powder, cumin, and smoked paprika) and spinach. Continue to cook, stirring frequently, about 1 minutes.
- 3. Next, add the tomatoes, beans, and broth. Stir to combine and reduce heat to a simmer. Allow mixture to simmer, stirring occasionally, for 30 minutes. Remove from heat and allow to cool slightly
- 4. For a thicker, less chunky texture, remove about half of the chili and pulse in a blender for a short amount of time — about 5 to 10 seconds. Then pour the blended mixture back into the pot and mix in evenly. Add in cilantro and mix in.
- 5. Enjoy immediately, or freeze for future use.



RECIPES

Breakfast Hash

Makes 4 Servings

Calories: 380 | Protein: 19 | Fat: 23 | Carbs: 26

INGREDIENTS

- 1 medium sweet potato
- 5 eggs
- 1 bell pepper, diced
- 1/4 cup red onion, diced
- 1 tbs. coconut oil
- Salt and pepper, to taste

DIRECTIONS

- 1. Set oven to broil. Place cast iron pan on medium heat and melt coconut oil in a cast iron pan.
- 2. Add bell pepper and onion to pan and sauté for about 5 minutes, until cooked. Add breakfast sausage and sauté another 5 to 8 minutes until browned.
- 3. Julienne the sweet potato (or use a cheese grater) and add to pan. Cook for about 8 to 10 minutes, until softened.
- 4. Carefully so that the eggs stay intact, crack each egg so that they are evenly distributed in each quadrant of the pan and so that they rest on top of the vegetables.
- 5. Move pan to the oven to the oven and let cook for 2 to 3 minutes, until eggs are cooked to your desired consistency.
- 6. Remove from oven, top with salt and pepper, and enjoy!

Sweet Potato Black Bean Burger

Makes 4 Servings

Calories: 340 | Protein: 16 | Fat: 11 | Carbs: 47

INGREDIENTS

- 1 15-oz. can black beans, drained and rinsed
- ²/₃ cup mashed sweet potato
- ²/₃ cup cooked brown rice
- ½ cup walnuts, chopped
- ½ cup finely diced onion
- 2½ tsp. ground cumin
- 1 tsp. smoked paprika
- Salt and pepper, to taste
- 3/4 cup raw gluten-free oats

- 1. Preheat oven to 375° F.
- 2. Combine all ingredients (except oatmeal) in the base of a food processor or blender. Process until smooth.
- 3. Add in oats and shape into 8 patties.
- 4. Place on a 9-x-13-inch sheet pan spritzed with nonstick spray and bake at 375° F for 25 to 30 minutes, or until browned.



RECIPES

Veggie Detox Bowl

Makes 4 Servings

Calories: 280 | Protein: 12 | Fat: 8 | Carbs: 42

INGREDIENTS

- 8 cups spinach
- 2 cups cooked quinoa
- 1 cup black beans
- 1 cup mashed sweet potato
- ½ cup hummus

DIRECTIONS

1. Add all ingredients to a bowl and enjoy.



MEAL PLAN

	BREAKFAST	LUNCH	DINNER	SNACKS/ DESSERT
MON.	Meal Replacement Protein Shake	Veggie Detox Bowl	Sheet Pan Meal	Snack Protein Shake + Optional (pg.11)
TUE.	Meal Replacement Protein Shake	Lemon Garlic Farro with Roasted Vegetables	BBQ Black Bean Meatballs + 1 cup Veggies	Snack Protein Shake + Optional (pg.11)
WED.	Overnight Oats Four Ways	Sheet Pan Meal	Roasted Vegetable & Quinoa Bake	Snack Protein Shake + Optional (pg.11)
THU.	Overnight Oats Four Ways	Lemon Garlic Farro with Roasted Vegetables	BBQ Black Bean Meatballs + 1 cup Veggies	Snack Protein Shake + Optional (pg.11)
FRI.	Meal Replacement Protein Shake	Roasted Vegetable & Quinoa Bake	Mediterranean Cauliflower Crust Pizza	Snack Protein Shake + Optional (pg.11)
SAT.	Protein Pancakes + 1 cup Berries	Out to Eat	Quinoa & Kale Power Salad	Snack Protein Shake + Optional (pg.11)
SUN.	Avocado Boats + 1 cup Berries	Out to Eat	Quinoa & Kale Power Salad	Snack Protein Shake + Optional (pg.11)



GROCERY LIST

PRODUCE		PROTEIN		DAIRY	
	2 cups mushrooms 2 bell peppers 1 bunch asparagus 2 12-oz. cherry tomatoes 4 tbs. lemon juice 1 red onion		4 servings protein of choice		3 cups feta cheese 5 large eggs 1 cup unsweetened nut milk Additional unsweetened nut milk (for protein shakes)
	2 cups spinach		SPICES		DRY
	1/2 zucchini 1 to 2 bunches arugula 4 cups kale 4 clementine oranges 1 orange 2 avocados 2 cups berries 12 cups veggies		1/4 cup garlic powder 1 bunch of basil 1 tbs. onion powder 1/4 cup cilantro, minced 2 tsp. paprika Red chili flakes, to taste 1 garlic clove 11/2 tbs. Italian seasoning		31/3 cup gluten-free oats 1/3 cup pine nuts 11/2 cup farro 1/2 cup oat flour 2 cups quinoa 1 scoop vanilla Life Time Life Time Protein Powder 3 tbs. coconut flour 1/4 tsp. baking powder 1/4 tsp. baking soda 1/4 cup slivered almonds 2 tbs. ground flaxseed 2 cups cooked lentils 1/4 cup dried cranberries
	FROZEN		CANNED + JARRED		CONDIMENTS + OILS
	Fruit (for protein shakes) Caulipower Pizza Crust		 1 15-oz. can of black beans 3 tbs. tomato paste 1 15-oz. can white beans 1 cup of green olives 2 tbs. roasted red peppers 1 15-oz. can chickpeas 		% cup olive oil 1/2 tbs. coconut oil 1/2 cup low-sugar BBQ sauce 4 tbs. pesto 1 tbs. white wine vinegar 21/2 cups vegetable stock

Don't forget to include ingredients for snacks and protein shakes!



RECOMMENDED MEAL PREP DAYS

MONDAY

- Sheet Pan Meal
- Lemon Garlic Farro with Roasted Vegetables

TUESDAY

- Black Bean BBQ Meatballs
- Overnight Oats Four Ways

WEDNESDAY

Roasted Vegetable & Quinoa Bake

THURSDAY

No Preparation Needed

FRIDAY

Mediterranean Cauliflower Crust Pizza

SATURDAY

- Protein Pancakes
- Quinoa & Kale Power Salad

SUNDAY

- Avocado Boats
- Lentil Meatballs + Quinoa



RECIPES

Sheet Pan Meal

Makes 4 Servings

Calories: 400 | Protein: 35 | Fat: 14 | Carbs: 26

INGREDIENTS

- · 4 servings protein of choice
- 8 cups veggies

DIRECTIONS

1. Follow cooking times found on page 10.

Lemon Garlic Farro with Roasted Vegetables

Makes 4 servings

Calories: 510 | Protein: 21 | Fat: 24 | Carbs: 55

INGREDIENTS

- ⅓ cup pine nuts
- 1 cup mushrooms, chopped
- 1 bell pepper, chopped
- 1 bunch asparagus, chopped
- 12 oz. cherry tomatoes, halved
- 2 tsp. garlic powder
- 2 tbs. olive oil
- 1½ cup farro
- ½ cup feta cheese
- Salt and pepper, to taste

Dressing

- 2 tbs. olive oil
- 2 tbs. lemon juice
- Salt and pepper, to taste
- 2 tbs, minced basil

- 1. Preheat oven to 425° F. In a large sheet pan, add mushrooms, bell pepper, asparagus, tomatoes and pine nuts. Add in olive oil and mix until veggies and nuts are covered. Spread veggies on an even layer to avoid overlapping, and roast for about 40 minutes.
- 2. While the veggies are roasting, bring 4 cups water to a boil. Once boiling, add in farro, reduce heat, cover, and let simmer for about 40 minutes, until water has evaporated.
- 3. In a small bowl add the olive oil, lemon juice, salt and pepper. Whisk until all the ingredients are thoroughly mixed.
- 4. Once veggies are ready, remove from the oven and add to a large mixing bowl or sauté pan. Mix in dressing and farro, and top with feta cheese. Serve immediately and enjoy!



RECIPES

Black Bean BBQ Meatballs

Makes 4 Servings

Calories: 510 | Protein: 9 | Fat: 10 | Carbs: 54

INGREDIENTS

Meatballs

- ½ cup oat flour
- ½ gluten free oats
- ½ 15 oz. can of black beans
- 1 tbs. olive oil
- 1 tbs. tomato paste
- 1 tbs. onion powder
- 1 tbs. garlic powder
- 1/4 cup cilantro, minced
- 1 tbs. basil. minced
- · Water as needed
- 2 tsp. paprika

BBQ Sauce

- ½ tbs. coconut oil
- 1/2 cup low-sugar BBQ sauce
- · Red chili flakes, to taste

DIRECTIONS

- 1. In a food processor, add oats and pulse until it forms a flour-like consistency. Add the rest of the meatball ingredients and continue to pulse until it forms a paste, about 3 to 5 minutes.
- 2. Transfer mixture to a small bowl and start rolling it into small. 1 inch balls.
- 3. Once all balls are formed, melt ½ tablespoon of olive oil on a sauté pan over medium heat. Add meatballs and lightly toast, stirring frequently so the balls cook evenly — about 5 minutes total.
- 4. Mix in BBQ sauce and red chili flakes and stir until all balls area evenly coated. Continue to cook the balls another 4 to 5 minutes, until thoroughly cooked. Remove from heat and enjoy!

Overnight Oats Four Ways

Makes 1 Serving

INGREDIENTS

- 1/3 cup gluten-free oats
- 3/3 cup unsweetened nut milk (almond, cashew, coconut, etc.)

1. PB & J

- 1 tbs. peanut butter
- ½ cup chopped strawberries
- 1 serving vanilla Life Time Protein Powder

2. MOCHA CHIP

- 1 square 90% dark chocolate, chopped
- 1 scoop Cafe Mocha Life Greens
- 1 serving chocolate Life Time Protein Powder

3. BLUEBERRY LEMON CHEESECAKE

- 1/3 cup blueberries
- 2 tbs. lemon zest
- 1 serving vanilla Life Time Protein Powder

4. CHUNKY MONKEY

- ½ banana, sliced
- 1 tbs. chopped walnuts
- 1 square 90% dark chocolate, chopped
- 1 serving chocolate Life Time Protein Powder

DIRECTIONS

- 1. Mix oats, milk, and protein powder in a 16 oz. jar with a lid.
- 2. Place lid on jar and thoroughly shake. Put in the refrigerator overnight (or 8 hours).
- 3. Prior to serving, add remaining toppings and stir.

Note: Don't forget to add ingredients to your grocery list depending on which overnight oats recipe you choose!

Makes 4 servings of Overnight Oats and keep in the fridge





BBQ Black Bean Meatballs



RECIPES

Roasted Vegetable & Quinoa Bake

Makes 4 Servings

Calories: 510 | Protein: 21 | Fat: 24 | Carbs: 55

INGREDIENTS

- 1 bell peppers, sliced
- ½ medium red onion, sliced
- 1 cup quinoa, uncooked
- 1 15 oz. can white beans, drained and rinsed
- 1 cup of green olives
- 1 cup mushrooms
- 2 cups spinach
- 2 tbs. lemon juice
- ¼ cup basil
- 8 oz. feta cheese
- Salt and pepper
- Olive oil

DIRECTIONS

- 1. Preheat the oven to 400° F.
- In a Dutch oven or cast-iron skillet, coat the bottom with olive oil. Layer the onion, mushrooms and peppers on the bottom.
 Sprinkle with salt and pepper, then cook for about 30 minutes, until vegetables are roasted.
- While the vegetables are in the oven, bring 2 cups of water to boil. Once boiling, add quinoa and reduce heat to a simmer. Allow the quinoa to cook until the water is fully evaporating, making sure to stir periodically to reduce burning.
- 4. In a medium bowl, add quinoa, beans, olives, spinach, lemon juice, basil, salt and pepper, and half of the feta and mix thoroughly.
- 5. When the veggies are ready, remove from the oven and add in the mixture from the bowl, spreading it out evenly. Top with the remaining feta, and return to the oven for another 20 minutes. Broil on low for another 5 minutes to grill the cheese, then remove and enjoy!

Mediterranean Cauliflower Crust Pizza

Makes 4 Servings
Calories 540 | Protein 12 | Carbs 51 | Fat 35

INGREDIENTS

- 4 tbs. pesto
- ½ zucchini, chopped
- 1 to 2 bunches arugula
- 2 tbs. chopped roasted red peppers
- 6 to 8 cherry tomatoes, halved
- 2 tbs. sliced red onion
- ½ cup feta cheese
- Caulipower Pizza Crust
- Salt and pepper, to taste

- 1. Preheat the oven to 425° F.
- 2. Put pizza crust on a flat service and evenly spread pesto over the entire pizza. Top with arugula, zucchini, peppers, tomatoes, onion and feta.
- 3. Bake for 13-15 minutes or until crust is crispy and golden-brown. Slice into pieces and enjoy!



RECIPES

Protein Pancakes

Makes 2 Servings

Calories: 170 | Protein: 14 | Fat: 8 | Carbs: 10

INGREDIENTS

- 1 large (organic) egg
- 1 scoop Life Time Fitness vanilla whey protein powder
- 2 tbs.. organic coconut flour
- 1/4 cup unsweetened vanilla almond milk
- 1/4 tsp. baking powder
- 1/4 tsp. baking soda

DIRECTIONS

- 1. Beat all ingredients together on low until protein powder is dissolved.
- 2. Spray skillet with non-stick coconut oil spray
- 3. Pour mix onto skillet to desired pancake size and fry on medium heat until thoroughly cooked.
- 4. You should end up with about 2 big pancakes, or 4 small pancakes. Amount varies slightly by desired size of pancake.

Quinoa & Kale Power Salad

Makes 4 Servings Calories 485 | Protein 13 | Carbs 67 | Fat 19

INGREDIENTS

Salad

- 1 cup quinoa, cooked
- 4 cups chopped kale, ribs removed
- 1 15-oz. can chickpeas (garbanzo beans), drained
- 4 clementine oranges, peeled and sliced halve wise
- 1/4 cup dried cranberries
- 1/4 cup slivered almonds

Dressing

- 3 tbs. olive oil
- 1 tbs. white wine vinegar
- Juice of 1 orange
- 1 tsp. garlic powder
- Salt and pepper, to taste

- 1. In a large bowl, mix in all of the salad ingredients.
- 2. In a small bowl, gently mix the dressing ingredients until fully combined. Drizzle over the salad mixture and enjoy!





Protein Pancakes



RECIPES

Avocado Boats

Makes 2 Servings

Calories: 170 | Protein: 9 | Fat: 19 | Carbs: 8

INGREDIENTS

- 2 avocados
- 4 medium eggs

DIRECTIONS

- 1. Preheat oven to 425° F.
- 2. Cut avocados in half lengthwise, de-pit, and scoop about a spoonful of avocado flesh from the center making room for the egg.
- 3. Place avocado halves in a small baking dish, and crack an egg into each ideally adding yolk first and then egg white until avocado half is filled.
- 4. Bake for 15 to 20 minutes, or until egg whites have set.

Lentil Meatballs + Quinoa

Makes 4 Servings

Calories: 330 | Protein: 16 | Fat: 7 | Carbs: 53

INGREDIENTS

- 2 tbs. ground flaxseed
- 3 tbs. water
- 2 cups cooked lentils
- 1 tbs. olive oil
- 1 tbs. minced garlic
- 1½ tbs. Italian seasoning
- 2 tbs. tomato paste
- Sea salt and black pepper to taste
- 1 tbs. coconut flour
- ½ cup gluten-free oats
- 2½ cups vegetable stock
- 11/4 cups quinoa, uncooked

- 1. Make "flax egg" by soaking flax in 3 tablespoons of water for 5 minutes.
- In a blender or food processor, add olive oil, garlic, flax egg, Italian seasoning, tomato paste, salt and pepper, coconut flour, lentils and raw oats. Pulse/blend until mixture is smooth but still somewhat chunky.
- 3. Roll into 10 equal-sized small balls.
- 4. Line a 9-x-13-inch baking pan with aluminum foil. Bake meatballs for 20 minutes at 350° F, until browned.
- 5. Meanwhile, add vegetable stock to small saucepan and add quinoa.
- 6. Simmer on low for 20 minutes or until cooked through, and fluff with fork.
- 7. Serve meatballs with quinoa. Two meatballs and 34 cup quinoa is a serving.



WEEK THREE

MEAL PLAN

	BREAKFAST	LUNCH	DINNER	SNACKS/ DESSERT
MON.	Meal Replacement Protein Shake	Lentil Meatballs and Quinoa + 1 cup Veggies	Sheet Pan Meal	Snack Protein Shake + Optional (pg.11)
TUE.	Egg Bake	Sheet Pan Meal	Southwest Quinoa Salad	Snack Protein Shake + Optional (pg.11)
WED.	Meal Replacement Protein Shake	Southwest Quinoa Salad	Brinner Bowl	Snack Protein Shake + Optional (pg.11)
THU.	Egg Bake	Lentil Meatballs and Quinoa + 1 cup Veggies	Vegetarian Spaghetti and Meatballs	Snack Protein Shake + Optional (pg.11)
FRI.	Meal Replacement Protein Shake	Vegetarian Spaghetti and Meatballs	Ancient Grain Bowl with Avocado Crema	Snack Protein Shake + Optional (pg.11)
SAT.	Breakfast Sweet Potato + 1 cup Berries	Ancient Grain Bowl with Avocado Crema	Southwest Quinoa Salad	Snack Protein Shake + Optional (pg.11)
SUN.	Avocado Boats + 1 cup Berries	Out to Eat	Rainbow Vegetarian Chili	Snack Protein Shake + Optional (pg.11)



WEEK THREE

GROCERY LIST

PRODUCE		DRY		DAIRY		
	1 yellow onion 5 bell peppers 4 green onions 5 cups broccoli 2 cups mushrooms 3½ cups cherry tomatoes 1 cucumber 1 lemon ½ cup red potato 8 cups spinach 1 medium spaghetti squash 3 sweet potatoes 6 cups kale or spinach 4 avocados 6 tbs. lime juice 1 banana 2 zucchinis 2 carrots 2 cups berries		2 cups quinoa 1 tbs. chia seeds SPICES 2½ tbs. garlic powder 2½ tsp. cumin 2 tsp. smoked paprika 1 bunch cilantro 2 garlic cloves 3½ tbs. chili powder ½ tsp. ground cinnamon		16 eggs ¼ cup full-fat plain Greek yogurt Additional unsweetened nut milk (for protein shakes) Optional: ¼ cup cheese PROTEIN 4 servings protein of choice 12 oz. tempeh 14 oz. extra firm tofu, drained	
Ш	12 cups veggies FROZEN		CANNED + JARRED		CONDIMENTS + OILS	
	Frozen fruit (for protein shakes)		1 15-oz. can cooked chickpeas 2 cups pasta sauce (no sugar added) 2 tbs. creamy peanut butter 2 15-oz. cans diced tomatoes		4 tbs. olive oil 5 tbs. coconut oil ½ tbs. sesame oil ½ tbs. hot sauce 3½ cups low sodium vegetable	
			1 15-oz. can kidney beans2 15-oz. can black beans1 cup canned corn		broth	

Don't forget to include ingredients for snacks and protein shakes!



RECOMMENDED MEAL PREP DAYS

MONDAY

- Sheet Pan Meal
- Sausage and Egg Bake

TUESDAY

Southwest Quinoa Salad

WEDNESDAY

Brinner Bowl

THURSDAY

Vegetarian Spaghetti and Meatballs

FRIDAY

· Ancient Grain Bowl with Avocado Crema

SATURDAY

Breakfast Sweet Potato

SUNDAY

- Avocado Boats
- Vegetarian Rainbow Chili



RECIPES

Sheet Pan Meal

Makes 4 Servings

Calories: 400 | Protein: 35 | Fat: 14 | Carbs: 26

INGREDIENTS

- 4 servings protein of choice
- 8 cups veggies

DIRECTIONS

1. Follow cooking times found on page 9.

Sausage and Egg Bake

Makes 4 Servings

Calories: 295 | Protein: 22 | Fat: 18 | Carbs: 9

INGREDIENTS

- 10 eggs
- ½ onion, diced
- 1 bell pepper, diced
- 1 cup broccoli, chopped
- 1 cup mushrooms, diced
- Salt and pepper, to taste
- Optional: 1/4 cup cheese

- 1. Heat oven to 350° F Grease 8" round baking dish
- 2. Stir in all ingredients. Sprinkle a light layer of cheese over the top.
- 3. Bake uncovered for 30 to 35 minutes or until golden brown and fully cooked (pierce with fork to check doneness if fork comes out clean, it's done!)



RECIPES

Southwest Quinoa Salad

Makes 6 Servings

Calories: 325 | Protein: 14 | Fat: 13 | Carbs: 37

INGREDIENTS

- ¾ cup quinoa, rinsed and drained
- 1½ cups broth, low-sodium
- 1 cup canned corn, drained
- 1 15 oz. can black beans, rinsed and drained
- 1 red bell pepper, chopped
- 4 green onions, chopped
- 1 avocado
- 6 to 8 cherry tomatoes, halved
- 2 tbs. minced fresh cilantro

Lime Vinaigrette:

- 4 tbs. fresh lime juice
- 3 tbs. olive oil
- 1 tsp. chili powder
- ½ tsp. cumin
- ½ tsp. garlic powder
- salt and pepper (to taste)

- 1. In a small pot, add quinoa and broth. Reduce the heat, cover and simmer until the liquid has been absorbed about 12 to 15 minutes. Remove from the heat.
- 2. While the guinoa cooks, prepare the lime vinaigrette. In a small bowl or jar, combine the dressing ingredients. Whisk (or shake in a jar with a lid) until well combined.
- 3. Transfer the cooked quinoa to a large bowl and mix in the corn, black beans, bell pepper, green onions, avocado and cilantro. Add the dressing and stir gently to combine. Taste and adjust seasonings as necessary.
- 4. Enjoy!



RECIPES

Brinner Bowl

Makes 2 Servings

Calories: 425 | Protein: 17 | Fat: 30 | Carbs: 25

INGREDIENTS

- ½ cup red potato, diced
- 1 cup cherry tomatoes, diced
- 1 cup bell peppers, diced
- 2 cups spinach, chopped
- 11/2 tbs. coconut oil
- 2 eggs

- 1. Microwave potato for 3-5 minutes first). In a medium frying pan, melt ½ Tbsp. and sauté potato until crispy. Remove and set aside.
- 2. Melt another ½ Tbsp. of coconut oil in the frying pan and add cherry tomatoes, peppers and spinach. Sauté about 3-5 minutes. Add potatoes back in and set on very low, just enough to keep the mixture warm.
- 3. In a small frying pan, melt the rest of the coconut oil and turn temperature to low. Cook the egg over easy - gently crack egg and cook slowly until whites are firm and yolks are still runny. It may help to cover with a lid.
- 4. In a bowl, add veggie, then gently top with fried egg. Enjoy!





Southwest Quinoa Salad



RECIPES

Vegetarian Spaghetti and Meatballs

Makes 4 Servings

Calories: 300 | Protein: 22 | Fat: 14 | Carbs: 31

INGREDIENTS

- 12 oz. tempeh, cut into small cubes
- 1 medium spaghetti squash, halved lengthwise and seeded
- 1 tbs. coconut oil
- 2 cups pasta sauce (no sugar added)
- 4 cups steamed broccoli, chopped
- 4 cups spinach, chopped
- 1 cup mushrooms, chopped

- 1. Poke holes in the spaghetti squash and microwave for 5 minutes. Remove from microwave and carefully cut in half lengthwise. Remove seeds and rub olive oil and salt into the flesh.
- 2. Place flesh side down in microwave safe dish with ½ inch to 1 inch of water. Microwave in 3-minute increments until fork-tender, but not over-cooked.
- 3. When done, remove from water and pat dry. Allow 10 minutes to cool and run a fork along the fleshy side to remove the strands from the skin and place in a 9-x-13-inch casserole dish.
- 4. Melt coconut oil in a sauté pan over medium heat. Add tempeh and sauté until golden brown, about 7 to 8 minutes, flipping halfway.
- 5. Add broccoli, spinach and mushrooms to the pan and cook until softened, about 7 minutes. Then add pasta sauce and reduce heat to low. Let simmer for about 5 to 10 minutes and remove from heat.
- 6. Evenly distribute spaghetti squash and tempeh & veggie mixture into 4 bowls. Top with salt and pepper, and parmesan if preferred, and enjoy!



RECIPES

Ancient Grain Bowl with Avocado Crema

Makes 4 Servings

Calories: 420 | Protein: 21 | Fat: 21 | Carbs: 44

INGREDIENTS

- 12 14-oz. extra firm tofu, drained
- 1 sweet potato, peeled and cubed
- · 2 cloves garlic, minced
- 1 tbs. coconut oil
- 1 can chickpeas, drained
- 1 tsp. chili powder
- 1 tsp. garlic powder
- 1½ cups cooked quinoa
- 6 cups kale or spinach, chopped
- · 2 cups cherry tomatoes, halved

Tofu Marinade

- 1 tbs. olive oil
- ½ tbs. sesame oil
- 1 tsp. paprika
- ½ tbs. hot sauce

Dressing

- 1 medium avocado
- ½ cup cilantro, chopped
- ¼ cup full-fat plain Greek yogurt
- 2 tbs. lime juice
- 1 tsp. cumin
- Pinch of salt

- 1. Preheat the oven to 400° F and grease a large baking sheet.
- 2. Mix marinade ingredients in a small bowl, then ad the tofu and mix until thoroughly coated. Set aside for about 30 minutes.
- 3. Add sweet potato, garlic and chickpeas and sprinkle with chili powder and garlic powder. Then roast 35 minutes.
- 4. After tofu is done marinating, add to a medium pan and sauté over medium heat until cooked through, about 10 minutes each side.
- 5. While tofu is cooking, add all dressing ingredients to a food processer and blend until a creamy dressing is
- 6. Combine the quinoa, veggies, chickpeas, and tofu in a large bowl, top with dressing, and enjoy!



RECIPES

Breakfast Sweet Potato

Makes 2 Servings

Calories: 300 | Protein: 9 | Fat: 13 | Carbs: 42

INGREDIENTS

- 2 small sweet potatoes
- 1 medium banana, sliced
- 2 tbs. creamy peanut butter
- 1 tbs. chia seeds
- ½ tsp. ground cinnamon
- Other potential toppings: coconut flakes, flaxseeds, avocado, eggs, red pepper flakes, etc

- 1. Take your sweet potato and poke holes over its entirety. Then wrap in a moist paper towel and microwave for about 8 to 10 minutes, until fully cooked.
- 2. Allow the sweet potato to cool a bit before handling. Once cooled, carefully cut it in half and top with your chosen toppings. Enjoy!





Breakfast Sweet Potato



RECIPES

Avocado Boats

Makes 2 Servings

Calories: 170 | Protein: 9 | Fat: 19 | Carbs: 8

INGREDIENTS

- 2 avocados
- 4 medium eggs

DIRECTIONS

- 1. Preheat oven to 425° F.
- 2. Cut avocados in half lengthwise, de-pit, and scoop about a spoonful of avocado flesh from the center making room for the egg.
- 3. Place avocado halves in a small baking dish and crack an egg into each — ideally adding yolk first and then egg white until avocado half is filled.
- 4. Bake for 15 to 20 minutes, or until egg whites have set.

Vegetarian Rainbow Chili

Makes 4 Servings

Calories: 390 | Protein: 22 | Fat: 4 | Carbs: 68

INGREDIENTS

- 2 15-oz. can diced tomatoes
- 1 15-oz. can kidnev beans
- 1 15-oz. can black beans
- 2 cups low sodium vegetable broth
- 1 red bell pepper
- 1 yellow bell pepper
- 2 cups spinach, finely chopped
- ½ yellow onion, chopped
- 2 medium zucchinis, chopped
- 2 medium carrots, chopped
- 1 tbs. garlic powder
- 2 tbs. chili powder
- ½ tsp. cumin
- 1 tbs. cilantro
- 1 tbs. paprika
- ½ tbs. coconut oil

- 1. In a large pot, melt coconut oil. Then add the onion, peppers, and carrots and cook until vegetables are tender, about 10 minutes.
- 2. Add your seasonings (garlic, chili powder, cumin, and smoked paprika) and spinach. Continue to cook, stirring frequently, about 1 minutes.
- 3. Next, add the tomatoes, beans, and broth. Stir to combine and reduce heat to a simmer. Allow mixture to simmer, stirring occasionally, for 30 minutes. Remove from heat and allow to cool slightly
- 4. For a thicker, less chunky texture, remove about half of the chili and pulse in a blender for a short amount of time — about 5 to 10 seconds. Then pour the blended mixture back into the pot and mix in evenly. Add in cilantro and mix in.
- 5. Enjoy immediately or freeze for future use.



MEAL PLAN

	BREAKFAST	LUNCH	DINNER	SNACKS/ DESSERT
MON.	Meal Replacement Protein Shake	Rainbow Vegetarian Chili	Vegetarian Harvest Bowl	Snack Protein Shake + Optional (pg.11)
TUE.	Strawberry Rhubarb Overnight Oats	Vegetarian Harvest Bowl	Mexican Quinoa Skillet	Snack Protein Shake + Optional (pg.11)
WED.	Meal Replacement Protein Shake	Mexican Quinoa Skillet	Orange "Chicken" and Broccoli	Snack Protein Shake + Optional (pg.11)
THU.	Strawberry Rhubarb Overnight Oats	Orange "Chicken" and Broccoli	Sheet Pan Meal	Snack Protein Shake + Optional (pg.11)
FRI.	Meal Replacement Protein Shake	Sheet Pan Meal	Out to Eat	Snack Protein Shake + Optional (pg.11)
SAT.	Protein Pancakes + 1 cup Berries	Mexican Zucchini Boats	Mediterranean Cauliflower Crust Pizza	Snack Protein Shake + Optional (pg.11)
SUN.	Avocado Boats + 1 cup Berries	Mexican Zucchini Boats	Brinner Bowl	Snack Protein Shake + Optional (pg.11)



GROCERY LIST

PRODUCE		DRY		DAIRY	
	4 cups brussels sprouts 1 medium sweet potato 6 radishes 2 large carrots 1 green onion 2 small avocados		1 cup uncooked quinoa 21/3 cup gluten-free oats 4 servings vanilla Life Time Vegan Protein Powder 1 scoop vanilla Life Time Whey Protein Powder		1 cup feta cheese 4 cups unsweetened nut milk 7 large egg ½ cup cheddar cheese Additional unsweetened nut milk (for protein shakes)
	1 red onion 1 cup strawberries 1½ cup rhubarb 1 yellow onion 3 bell peppers		1 cup white rice 2 tbs. coconut flour 1/4 tsp. baking powder 1/4 tsp. baking soda		PROTEIN 14 oz. extra firm tofu. Chopped 4 servings protein of choice
	6 cups steamed broccoli 8 cups veggies 8 large zucchini 1-2 bunches arugula 1½ cup cherry tomatoes ½ cup red potato 2 cups spinach 2 cups berries		SPICES 1 tbs. chili powder 1 tsp. cumin 1 tsp. oregano 3 garlic cloves 2 tbs. sesame seeds 1 tsp. fresh ginger 1 tbs. taco seasoning 2 tsp. paprika 2 tsp. garlic powder 2 tsp. onion powder		7 tbs. olive oil 1 tbs. sesame oil 1 tbs. hoisin sauce 1 tbs. honey 1/4 cup low-sodium soy sauce or coconut aminos 1 tbs. rice vinegar 21/2 tbs. coconut oil 1 tbs. Dijon mustard 1 tbs. white wine vinegar
	FROZEN		CANNED + JARRED		G
	Caulipower Pizza Crust Frozen fruit (for protein shakes)		1 15-oz. can chickpeas 3 15-oz. cans black beans 1 15-oz. can tomato sauce 4 tbs. pesto ½ cup sweet corn 2 tbs. roasted red peppers ½ cup salsa		

Don't forget to include ingredients for snacks and protein shakes!



RECOMMENDED MEAL PREP DAYS

MONDAY

- Vegetarian Harvest Bowls
- Strawberry Rhubarb Overnight Oats

TUESDAY

Mexican Quinoa Skillet

WEDNESDAY

- Orange "Chicken" and Broccoli
- Sheet Pan Meal

THURSDAY

No Preparation Needed

FRIDAY

• No Preparation Needed

SATURDAY

- Protein Pancakes
- Mexican Zucchini Boats
- Mediterranean Cauliflower Crust Pizza

SUNDAY

- Avocado Boats
- Brinner Bowl



RECIPES

Vegetarian Harvest Bowl

Makes 6 Servings

Calories: 325 | Protein: 10 | Fat: 12 | Carbs: 45

INGREDIENTS

- 4 cups brussels sprouts, trimmed and halved
- 1 medium sweet potato, diced
- 6 radishes, chopped
- 2 large carrots, chopped
- ½ red onion, chopped
- ½ 15-oz. can chickpeas, rinsed and patted dry
- ½ tbs. olive oil
- 1 tsp. paprika
- 2 tsp. garlic powder
- 2 tsp. onion powder
- ½ cup uncooked quinoa

Dressing:

- 1 green onion, minced
- 1 tbs. Dijon mustard
- 1 tbs. white wine vinegar
- 2 tbs. olive oil
- Salt and pepper, to taste

Optional:

• 1/4 cup sliced almonds, toasted

- 1. Preheat your oven to 450° F.
- 2. In a bowl or glass jar, combine the shallot, mustard, salt, pepper, vinegar and oil. Whisk or shake to combine.
- 3. On a rimmed metal baking sheet. Arrange the Brussels sprouts, sweet potato, radishes, onion and chick peas. Drizzle with olive oil and season with smoked paprika, garlic, onion powder, salt and pepper. Toss to coat and slide the pan onto the middle rack of your preheated oven. Roast for 20 minutes, rotating the pan halfway through roasting.
- 4. While vegetables are roasting, cook quinoa on stovetop. Add 1 cup of water to a small pot and add quinoa. Bring to boil, reduce heat and cover. Let simmer until water is evaporated. Set aside.
- 5. Evenly distribute all ingredients into 6 containers and top with dressing (if saving for leftovers, wait to add dressing until ready to eat). Top with toasted almonds.



RECIPES

Strawberry Rhubarb Overnight Oats

Makes 4 Servings

Calories: 300 | Protein: 28 | Fat: 5 | Carbs: 38

INGREDIENTS

- 1 cup strawberries
- 1½ cup rhubarb
- 1 tbs. water
- 11/3 cup gluten-free oats (1/3 cup for each serving)
- 2½ cup unsweetened nut milk (almond, cashew, coconut, etc.) (½ cup for each serving)
- 4 servings vanilla Life Time Protein Powder

- 1. In a small saucepan, combine strawberries, rhubarb and water and simmer on medium heat for 5 to 7 minutes. Once softened, mash ingredients together and cook for another 10 minutes, stirring very frequently to prevent burning, until the mixture thickens.
- 2. Divide strawberry rhubarb mixture, oats, milk, and protein powder into four 16 oz. jars with lids.
- 3. Place lid on jar and thoroughly shake. Put in the refrigerator overnight (or 8 hours).
- 4. Prior to serving, add remaining toppings and stir.



RECIPES

Mexican Quinoa Skillet

Makes 4 Servings

Calories: 370 | Protein: 16 | Fat: 9 | Carbs: 59

INGREDIENTS

- 2 tbs. olive oil
- 1 onion, diced
- 1 red bell pepper
- 1 tbs. minced garlic
- 2 15-oz. cans black beans
- 1 15-oz. can tomato sauce
- ½ cup quinoa, uncooked and rinsed
- 1 tbs. chili powder
- 1 tsp. cumin
- 1 tsp. oregano
- 1¼ cups water
- · Salt, to taste

- 1. In a medium skillet, heat olive oil over low heat. Add in diced onion, red bell pepper and garlic. Sauté for 5 to 7 minutes or until translucent.
- 2. Add in beans, tomato sauce, quinoa, water and spices, and simmer on low for 30 minutes or until quinoa is tender.



RECIPES

Orange "Chicken" and Broccoli

Makes 4 Servings

Calories: 305 | Protein: 15 | Fat: 14 | Carbs: 32

INGREDIENTS

- 14 oz. extra firm tofu. chopped
- ½ tbs. olive oil
- ½ tbs. sesame oil
- ½ tbs hoisin sauce
- ½ tbs. honey
- 6 cups steamed broccoli
- 2 garlic cloves, minced
- 2 tbs. toasted sesame seeds
- 1 tsp. fresh ginger
- 1/4 cup low-sodium soy sauce or coconut aminos
- 1 tbs. rice vinegar
- 1 cup cooked white rice

Tofu Marinade

- ½ tbs. olive oil
- ½ tbs. sesame oil
- ½ tbs. hoisin sauce
- ½ tbs. honey

DIRECTIONS

- 1. In a small bowl, add a marinade ingredients and mix well. Then add tofu and stir until evenly distributed. Allow tofu to marinate for at least 30 minutes.
- 2. In a large skillet or wok, add olive oil and sesame oil and sauté tofu until evenly browned, about 4 minutes each side. Remove from skillet and set aside.
- 3. In the same skillet, add garlic and ginger and toast until fragrant.
- 4. Add in broccoli, tofu, hoisin sauce, honey, soy sauce, sesame seeds, and rice vinegar, cover, and simmer for about 10 minutes, or until the sauce has reduced.
- 5. Serve over a bed of rice, and enjoy!

Sheet Pan Meal

Makes 4 Servings Calories 360 | Protein 15 | Carbs 48 | Fat 14

INGREDIENTS

- 4 servings protein of choice
- 8 cups veggies

DIRECTIONS

1. Follow cooking times found on page 10.



RECIPES

Protein Pancakes

Makes 2 Servings

Calories: 170 | Protein: 14 | Fat: 8 | Carbs: 10

INGREDIENTS

- 1 large (organic) egg
- 1 scoop vanilla Life Time Whey Protein Powder
- 2 tbs. organic coconut flour
- ¼ cup unsweetened vanilla almond milk
- 1/4 tsp. baking powder
- 1/4 tsp. baking soda

DIRECTIONS

- 1. Beat all ingredients together on low until protein powder is dissolved.
- 2. Spray skillet with non-stick coconut oil spray
- 3. Pour mix onto skillet to desired pancake size and fry on medium heat until thoroughly cooked.
- 4. You should end up with about 2 big pancakes, or 4 small pancakes. Amount varies slightly by desired size of pancake.

Mexican Zucchini Boats

Makes 4 Servings


Calories: 290 | Protein: 15 | Fat: 11 | Carbs: 33

INGREDIENTS

- 4 to 6 large zucchini, cut in half lengthwise
- 1 15-oz. can black beans, drained and rinsed
- ½ cup salsa
- ½ red bell pepper, cored and diced
- 1/4 red onion, diced
- ½ cup corn kernels
- 1 tbs. coconut oil
- 1 tbs. taco seasoning
- 1 tsp. paprika
- Sea salt, to taste
- ½ cup cheddar cheese

- 1. Grease a 10-x-15-inch casserole dish with coconut oil and set to the side. Preheat oven to 400° F.
- 2. Once zucchini are halved, remove the center with a melon baller or spoon to form a small "dish". Place zucchini face up on the casserole dish.
- 3. In a large skillet, heat up the oil until melted. Add onion and red pepper and sauté for about 3 minutes, until slightly cooked. Add corn, beans, salsa and taco seasoning and let mixture simmer on low for about 10 minutes.
- 4. Carefully spoon the veggie mixture evenly into the zucchini boats. Once filled, top lightly with cheese.
- 5. Bake for 30 minutes, until cheese is melted. Then broil on low for 5 minutes to brown the cheese, but this is optional. Remove from oven and let cool.





Mexican Zucchini Burrito Boats



RECIPES

Mediterranean Cauliflower Crust Pizza

Makes 2 Servings Calories 540 | Protein 12 | Carbs 51 | Fat 35

INGREDIENTS

- 4 tbs. pesto
- ½ zucchini, chopped
- 1 to 2 bunches arugula
- 2 tbs. chopped roasted red peppers
- 6 to 8 cherry tomatoes, halved
- 2 tbs. sliced red onion
- ½ cup feta cheese
- Caulipower Pizza Crust
- Salt and pepper, to taste

- 1. Preheat the oven to 425° F.
- 2. Put pizza crust on a flat service and evenly spread pesto over the entire pizza. Top with arugala, zucchini, peppers, tomatoes, onion and
- 3. Bake for 13 to 15 minutes or until crust is crispy and golden-brown. Slice into pieces and enjoy!



RECIPES

Avocado Boats

Makes 2 Servings

Calories: 170 | Protein: 9 | Fat: 19 | Carbs: 8

INGREDIENTS

- 2 avocados
- 4 medium eggs

DIRECTIONS

- 1. Preheat oven to 425 degrees F.
- 2. Cut avocados in half lengthwise, de-pit, and scoop about a spoonful of avocado flesh from the center making room for the egg.
- 3. Place avocado halves in a small baking dish, and crack an egg into each—ideally adding yolk first and then egg white until avocado half is filled.
- 4. Bake for 15-20 minutes, or until egg whites have set.

Brinner Bowl

Makes 2 Servings

Calories: 425 | Protein: 17 | Fat: 30 | Carbs: 25

INGREDIENTS

- ½ cup red potato, diced
- 1 cup cherry tomatoes, diced
- 1 cup bell peppers, diced
- 2 cups spinach, chopped
- 1½ tbsp. coconut oil
- 2 eggs

- Microwave potato for 3-5 minutes first). In a medium frying pan, melt ½ Tbsp. and sauté potato until crispy. Remove and set aside.
- 2. Melt another ½ Tbsp. of coconut oil in the frying pan and add cherry tomatoes, peppers and spinach. Sauté about 3-5 minutes. Add potatoes back in and set on very low, just enough to keep the mixture warm.
- 3. In a small frying pan, melt the rest of the coconut oil and turn temperature to low. Cook the egg over easy gently crack egg and cook slowly until whites are firm and yolks are still runny. It may help to cover with a lid.
- 4. In a bowl, add veggie, then gently top with fried egg. Enjoy!



©2021 LIFE TIME FITNESS, INC. All rights reserved

Individual results may vary. Factors such as diet, genetic makeup, overall health and physiological differences may influence results.

Please consult with your physician before embarking on any new nutritional and exercise program. Results not typical. See Official Rules at www.lifetime60day.com/rules for details and prize information. All amounts are in USD.

